

30mA,40-60V Schottky Diodes

Features

- Low leakage current
- Schottky barrier diodes
- Low forward voltage drop
- For general purpose applications
- Moisture sensitivity: level 1, per J-STD-020
- For fast switching and low logic level applications
- High temperature soldering guaranteed: 260°C/10 seconds



DO-35(DO-204AH)

Applications

- HF-Detector, Protection circuit
- DC/DC converter for notebooks
- Small battery charger, Power supplies

Maximum Ratings & Electrical Characteristics(TA=25°C unless otherwise noted)					
Parameter	Symbol	SD101A	SD101B	SD101C	Unit
Maximum repetitive peak reverse voltage	Vrrm	60	50	40	V
Forward continuous current	lF		30		mA
Repetitive peak forward current at tp<1s, δ <0.5	IFRM		150		mA
Power dissipation (infinite heatsink)	P _{tot}		400		mW
Maximum single cycle surge 10us square wave	IFSM		2		А
Maximum junction temperature	TJ		125		°C
Storage temperature range	Tstg		-65 to +150		°C

Thermal-Mechanical Specifications (TA=25°C unless otherwise noted)				
Parameter	Symbol	Тур	Unit	
Thermal Resistance, Junction to Ambient	Reja	300	°C /W	



Electrical Specifications(TA=25°C unless otherwise noted)						
Parameter	Symbol	Test Conditions		Тур	Мах	Unit
Maximum forward voltage pulse test tp<300us,δ<2%	VF	l⊧=1mA	SD101A	-	0.41	- V
			SD101B	-	0.40	
			SD101C	-	0.39	
		l⊧=15mA	SD101A	-	1.00	
			SD101B	-	0.95	
			SD101C	-	0.90	
Maximum leakage current pulse test tp<300us, δ<2%	IR	V _R =50V	SD101A	-		
		V _R =40V	SD101B	-	0.20	uA
		V _R =30V	SD101C	-		
Maximum junction capacitance	Ctot	0 V 1 MHZ	SD101A	2		pF
			SD101B	2.1		
			SD101C	2.2		
Maximum reverse recovery time	t _{rr}	I _F =I _R =5mA recover to 0.1 I _R		1		nS

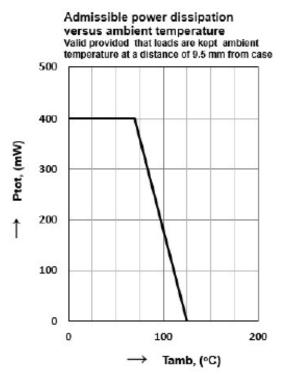
Note:

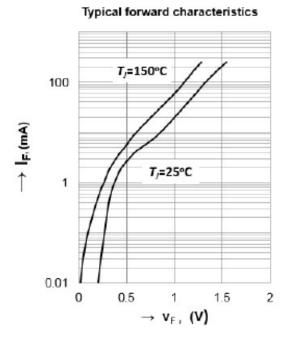
1. Valid provided that electrodes are kept at ambient temperature.



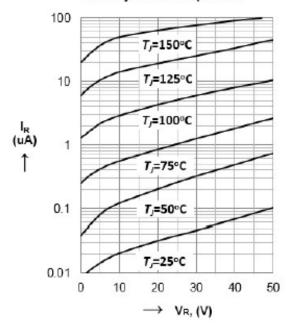
Ratings and Characteristics Curves

(TA = 25°C unless otherwise noted)

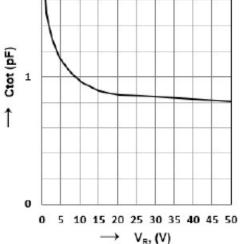




Leakage current versus junction temperature



2 Typical capacitance versus reverse voltage T,=25°C f=1MHz



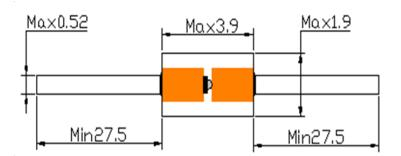


Package Outline Dimensions

in inches (millimeters)

DO-35 (DO-204AH)

CASE DIMENSION (DO-35 Type, 52mm), Unit: mm



Revision History

Document Version	Date of release	Description of changes
Rev.A	2021.06.01	Released Datasheet
Rev.B	2023.10.31	Modify document format



SD101A thru SD101C

GOOD-ARK Electronics

Disclaimers

These materials are intended as a reference to assist our customers in the selection of the Suzhou Good-Ark product best suited to the customer's application; they do not convey any license under any intellectual property rights, or any other rights, belonging to Suzhou Good-Ark Electronics Co., Ltd.or a third party.

Suzhou Good-Ark Electronics Co., Ltd. assumes no responsibility for any damage, or infringement of any thirdparty's rights, originating in the use of any product data, diagrams, charts, programs, algorithms, or circuit application examples contained in these materials.

All information contained in these materials, including product data, diagrams, charts, programs and algorithms represents information on products at the time of publication of these materials, and are subject to change by Suzhou Good-Ark Electronics Co., Ltd. without notice due to product improvements or other reasons. It is therefore recommended that customers contact Suzhou Good-Ark Electronics Co., Ltd. or an authorized Suzhou Good-Ark Electronics Co., Ltd. for the latest product information before purchasing a product listed herein. The information described here may contain technical inaccuracies or typographical errors. Suzhou Good-Ark Electronics Co., Ltd. assumes no responsibility for any damage, liability, or other loss rising from these inaccuracies or errors. Please also pay attention to information published by Suzhou Good-Ark Electronics Co., Ltd. by various means, including our website home page. (http://www.goodark.com)

When using any or all of the information contained in these materials, including product data, diagrams, charts, programs, and algorithms, Please be sure to evaluate all information as a total system before making a final decision on the applicability of the information and products. Suzhou Good-Ark Electronics Co., Ltd. assumes no responsibility for any damage, liability or other loss resulting from the information contained herein.

The prior written approval of Suzhou Good-Ark Electronics Co., Ltd. is necessary to reprint or reproduce in whole or in part these materials.

Please contact Suzhou Good-Ark Electronics Co., Ltd. or an authorized distributor for further details on these materials or the products contained herein.